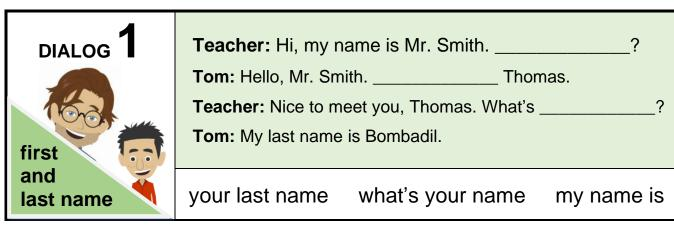
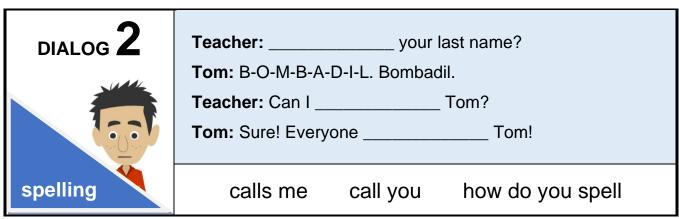
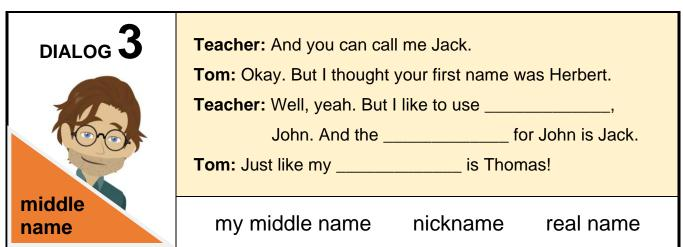
NAME: _____ DATE: ____

Basic English Dialogs What's Your Name?

Write the words in the correct spaces. Listen to check your answers.







NAME:	DATE:
	ic English Dialogs
What's Your Name?	
• Work with a classmate and continue each dialog. Write in the spaces below.	
DIALOG 1 (first and last name)	
Teacher	Hi, my name is Mr. Smith. What's your name?
Tom	Hello, Mr. Smith. My name is Thomas.
Teacher	Nice to meet you, Thomas. What's your last name?
Tom	My last name is Bombadil.
Teacher	
Tom	
DIALOG 2 (spelling)	
Teacher	your last name?
Tom	B-O-M-B-A-D-I-L. Bombadil.
Teacher	Can I call you Tom?
Tom	Sure! Everyone calls me Tom!
Teacher	
Tom	
DIALOG 3 (middle name)	
Teacher	And you can call me Jack.
Tom	Okay. But I thought your first name was Herbert.
Teacher	Well, yeah. But I like to use my middle name, John.

Tom

Tom

Teacher

And the nickname for John is Jack.

Just like my real name is Thomas!

BASIC ENGLISH DIALOGS

Names

Aim Vocabulary practice; Listening practice; Speaking practice

Level Beginner to Elementary

ANSWER KEY

DIALOG 1 (first and last name)

Teacher: Hi, my name is Mr. Smith. What's your name?

Tom: Hello, Mr. Smith. My name is Thomas.

Teacher: Nice to meet you, Thomas. What's your last name?

Tom: My last name is Bombadil.

* * * *

DIALOG 2 (spelling)

Teacher: How do you spell your last name?

Tom: B-O-M-B-A-D-I-L. Bombadil.

Teacher: Can I call you Tom?

Tom: Sure! Everyone calls me Tom!

* * * *

DIALOG 3 (middle name)

Teacher: And you can call me Jack.

Tom: Okay. But I thought your first name was Herbert.

Teacher: Well, yeah. But I like to use my middle name, John.

And the **nickname** for John is Jack.

Tom: Just like my real name is Thomas!

ACTIVITY SUGGESTION

• After they extend the dialogs on page 2, ask your learners to practice their conversations in pairs! Have one or two pairs perform for the entire class!

